Attleborough Primary School







Reception - Independent/Home Learning Tasks Monday 1st March 2021

WOW!! This week is the last week of online learning. We have all worked very hard during the lockdown and we are looking forward to seeing you all next week, in person!!

This week there are only four days of online lessons. There will be no lessons on Wednesday as your teachers have meetings with your parents.

As always, if you get stuck or technology does not work, don't worry. There is lots of learning you can still do, but it is important that you do some learning every day so that we don't get behind.

Your parents can email us if they have any problems.

twisken@attleboroughprimary.org.uk jskinner@attleboroughprimary.org.uk

Here are today's learning tasks!

Live Lessons (via Teams)

Phonics: We look forward to you joining us for phonics at: 9.15am or 9.45am (please see email invite for specific time)

<u>air - Repunzel</u>

Today we heard the story Rapunzel. She had very long hair that became magic when she brushed it. Our sound for today is 'air'.

Your home learning today is;

- Write as many 'air' words that you can around Repunzel's tower.
- Complete the 'air' and 'ear' words on the online worksheet.



Maths: We look forward to you joining us for maths at: 10.15am or 10.45am (please see email invite for specific time)

Length

Today we have been learning about measurements and length.

For your home learning we would like you to;

- Use play-doh to make snakes of different lengths. Can you order them from the shortest to the longest?
 Print the online learning
- Print the online learning sheet. Can you cut out the pictures and order them from the shortest to the longest?

Topic: We look forward to you joining us at: 1.30pm or 1.45pm (please see email invite for specific time)

St David's Day

Today is St David's day. This afternoon we have learnt about why St David's day is important for people who are welsh.

- Your home learning is to;
- Make a daffodil using the instructions online.
- Colour in a picture of the welsh dragon.



Fairy words tricky troll to learn

Spend some time learning to read these common words. The pink words are fairy words and the green words are tricky troll words. Tricky troll words are hard to read as you cannot sound them out and blend them, so need to learn them on sight.

and, is, it, in, at the, no ao, i, be

Reading

Please read every day for at least 10 minutes. If possible, we'd love to see a video of you reading... upload this onto tapestry if you can!

Be Active

Fitness Circuit Cords

Bunny Jumps

Do 10 bunny jumps:

- How far can you travel?
- · How high can you jump?
- Can you jump higher or further than your friend?



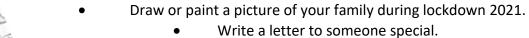
Attleborough Primary School

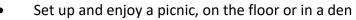







Challenges this week





see what pictures you can find in the clouds.





Useful Websites for extra learning

BBC Bitesize have daily lessons for in all areas of the curriculum. https://www.bbc.co.uk/bitesize

Maths – https://www.topmarks.co.uk

Zeekay junior, Well being; https://www.youtube.com/channel/UCp_TjaVHcT4Dj0qpj8KOTYA

Internet Safety: https://www.thinkuknow.co.uk

Computing – https://www.ictgames.com

Well-Being https://www.activenorfolk.org/active-at-home-kids

Phonics (free resources available) - https://www.phonicsplay.co.uk/resources