Varied Fluency Step 5: Horizontal and Vertical

National Curriculum Objectives:

Mathematics Year 3: (3G2) Identify horizontal and vertical lines

Differentiation:

Developing Questions to support identifying horizontal and vertical lines. Using regular quadrilaterals and rectangles (shapes and objects).

Expected Questions to support identifying horizontal and vertical lines and symmetry. Using regular shapes, symbols and capital letters.

Greater Depth Questions to support identifying horizontal and vertical lines and symmetry. Using compound shapes, symbols and capital letters.

More <u>Year 3 Properties of Shapes</u> resources.

Did you like this resource? Don't forget to <u>review</u> it on our website.

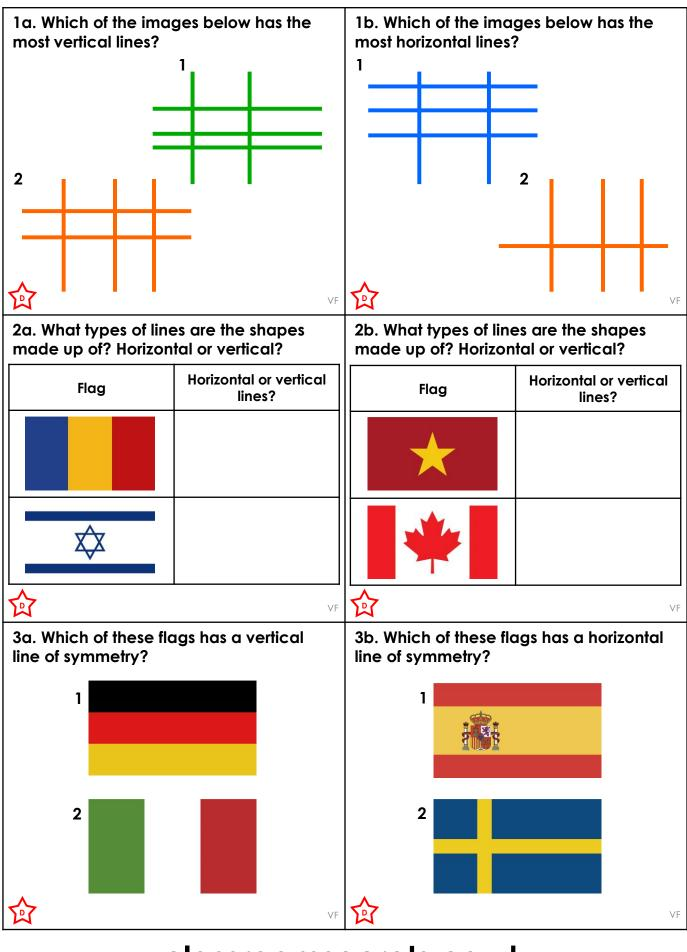


CLASSROOM Secrets © Classroom Secrets Limited 2018

Varied Fluency – Horizontal and Vertical – Teaching Information

Horizontal and Vertical

Horizontal and Vertical



classroomsecrets.co.uk

© Classroom Secrets Limited 2018

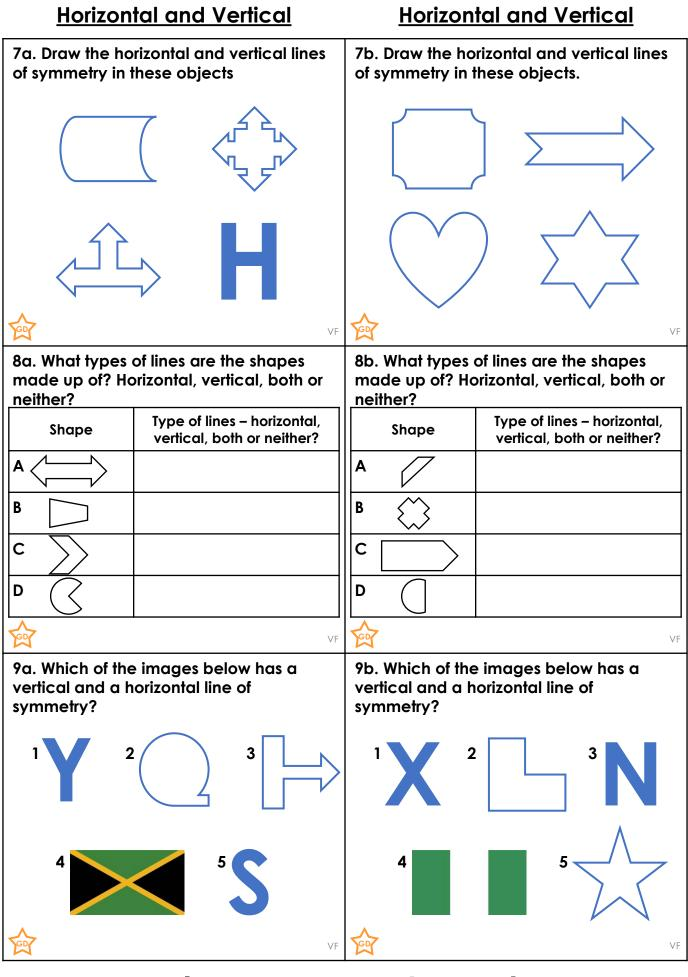
Varied Fluency – Horizontal and Vertical – Year 3 Developing

4a. Draw the horizontal lines of symmetry in these objects.	4b. Draw the vertical lines of symmetry in these objects.
	• •
C 企	
5a. What types of lines are the shapes made up of? Horizontal, vertical or both?	5b. What types of lines are the shapes made up of? Horizontal, vertical or both?
Shape Type of lines – horizontal, vertical or both?	Shape Type of lines – horizontal, vertical or both?
A	A <
B	B
C	c
D	D
	F VF
6a. Which of the images below has a vertical line of symmetry?	6b. Which of the images below has a horizontal line of symmetry?
2	
3 G	3

classroomsecrets.co.uk

CLASSROOM Secrets © Classroom Secrets Limited 2018

Varied Fluency – Horizontal and Vertical – Year 3 Expected



classroomsecrets.co.uk

© Classroom Secrets Limited 2018

Varied Fluency – Horizontal and Vertical – Year 3 Greater Depth

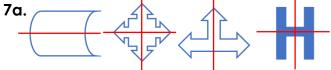
Varied Fluency Horizontal and Vertical

Developing 1a. 2 2a. Vertical; Horizontal 3a. 1

Aa.

5a. A – both, B – vertical, C – horizontal, D – both 6a. 2

<u>Greater Depth</u>



8a. A – both, B – vertical, C – horizontal, D – neither 9a. 4

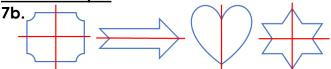
Varied Fluency Horizontal and Vertical

<u>Developing</u> 1b. 1 2b. Horizontal; Vertical 3b. 2

4b.

5b. A – horizontal, B – horizontal,
C – vertical, D – both
6b. 2

<u>Greater Depth</u>



8b. A – both, B – neither, C – both, D – vertical 9b. 1 and 4



© Classroom Secrets

Varied Fluency – Horizontal and Vertical ANSWERS